

Condition Index, Reproduction and Feeding of Three Non-Obligatory Riverine Mekong Cyprinids in Different Environments

Authors:

Natkritta Wongyai, Achara Jutagate, Chaiwut Grudpan and Tuantong Jutagate

*Correspondence: tuantong.j@ubu.ac.th

DOI: https://doi.org/10.21315/tlsr2020.31.2.8

Highlights

- The condition index revealed that three Mekong cyprinids *Hampala dispar*, *Hampala macrolepidota* and *Osteochilus vittatus* can live well in both lotic and lentic environments.
- Early maturations were found in all three species in the lentic environment.
- Various food items were found in stomachs of all three species, which indicate their high feeding plasticity.

Condition Index, Reproduction and Feeding of Three Non-Obligatory Riverine Mekong Cyprinids in Different Environments

Natkritta Wongyai, Achara Jutagate, Chaiwut Grudpan and Tuantong Jutagate*

Faculty of Agriculture, Ubon Ratchathnai University, Warin Chamrab, Ubon Ratchathani, 34190 Thailand

Publication date: 6 August 2020

To cite this article: Natkritta Wongyai, Achara Jutagate, Chaiwut Grudpan and Tuantong Jutagate. (2020). Condition index, reproduction and feeding of three non-obligatory riverine Mekong cyprinids in different environments. *Tropical Life Sciences Research* 31(2): 159–173. https://doi.org/10.21315/tlsr2020.31.2.8

To link to this article: https://doi.org/10.21315/tlsr2020.31.2.8

Abstract: Condition index, reproduction and feeding of three non-obligatory riverine Mekong cyprinids namely *Hampala dispar*, *Hampala macrolepidota* and *Osteochilus vittatus* were examined. The samples were from the Nam Ngiep (NN) River and Bueng Khong Long (BKL) Swamp, which are the representative of the lotic- and lentic-environments, respectively. These two habitats lay in the same geographical area but on the opposite banks of the Mekong mainstream. The samplings were conducted between May 2017 and April 2018. There were 365 *H. dispar*, 259 *H. macrolepidota* and 298 *O. vittatus* samples in this study. The condition index of all three species were beyond 90% implying they can live well in both lotic and lentic environments. Reproductions of all three species were taken place in both environments with two peaks at the onset and end of rainy season. The samples from BKL showed early maturation than NN samples in all three (3) species. Feeding plasticity, though dominant by insects, was observed in *Hampala* spp., while *O. vittatus* can utilise any available detritus in both environments. Results clearly show that all the three selected non-obligatory riverine fish species can live very well in either lotic or lentic environments and imply that they can adjust themselves to reservoir environment.

Keywords: Cyprinids, Lotic Environment, Lentic Environment, Life History

INTRODUCTION

Non-obligatory riverine fishes are fish species that can adjust their life history strategy to both lotic and lentic environments (Kruk & Penczak 2003; Kruk 2006). These fishes are reported to be more resistant to changes in flow regimes due to damming and dam operations (Kruk 2006). In contrast, obligatory riverine fishes, which are mostly migratory species, are at risk of extirpation after damming, due to the environmental shift, i.e. from lotic to lentic habitats, in association with the blockage of their migratory routes (Marmulla 2001; Han *et al.* 2008).

^{*}Corresponding author: tuantong.j@ubu.ac.th

[©] Penerbit Universiti Sains Malaysia, 2020. This work is licensed under the terms of the Creative Commons Attribution (CC BY) (http://creativecommons.org/licenses/by/4.0/).

The potential impact of damming of rivers on disappearance of obligatory riverine fishes is of special importance for the Lower Mekong Basin (LMB), where 11 mainstream dams are planned and at least 71 projects in the tributaries are expected to be operational by 2030 (ICEM 2010). The losses of obligatory riverine fishes would cause reduction of fishery production and consequently a decrease in animal protein supply for the riparian people in LMB since fishes are a major protein source (Dugan *et al.* 2010; Ferguson *et al.* 2011; Ziv *et al.* 2012). The most comprehensive study by the Mekong River Commission revealed that there are 924 fish species in LMB, in which more than 200 species are migratory (MRC 2003; Valbo-Jørgensen *et al.* 2010). Meanwhile, the freshwater fish catch in this basin is about 2 million tonnes annually and accounted for almost 20% of the world's freshwater capture fish (ICEM 2010).

A number of studies on life history traits of obligatory riverine fishes has been conducted because they are always being highlighted in the LMB, regarding consequences of damming of rivers (e.g. Baran 2006; Jutagate et al. 2007; Halls & Kshatriya 2009). On the other hand, the non-obligatory riverine species, which can behaviourally adapt to lentic environment, are less well studied, though they are capable of colonising impoundments after damming and become the main component of catches in the fisheries (Costa-Pierce & Soemarwoto 1990; Marmulla 2001). Many riverine species in family Cyprinidae can survive in either permanent or temporary lentic conditions (Valbo-Jørgensen et al. 2010; Malisa Ilyana et al. 2019). These behaviourally adapted cyprinids generally show short range longitudinal migration and migrate between the main river channels and connected floodplains, i.e. lateral migration (Baran 2006). Among these cyprinids, are Henicorhynchus spp., Cirrhinus spp., Hampala spp. and Osteochilus spp., which are reported to maintain populations in lentic conditions, as long as they are able to access flowing water periodically, i.e. during spawning season (Lim et al. 1999; Valbo-Jørgensen et al. 2010; Suvarnaraksha et al. 2011).

The presence of these behaviourally adapted species depends on how well they can live in the new habitat, and whether their reproduction is successful (Gray et al. 2000). The most common index to quantify the well-being of fish is the condition factor, which assumes that heavier fish of a given length are in better condition. This index can be established using the length-weight relationship (Froese 2006). In addition, difference in fish well-being is highly relevant to availability of food and reproductive condition (Froese 2006). This study aims to investigate the differences in well-being and life history traits, i.e. reproduction and feeding, of three non-obligatory riverine cyprinids viz., Hampala dispar, Hampala macrolepidota and Osteochilus vittatus. These species were selected because they are the common fishes that found in many impoundments in the LMB and lack of comparative study on their lives in different environments. Sampling was conducted in two distinct habitats in Bueng Khong Long Swamp, Thailand and Nam Ngiep River, Lao PDR. The main testable hypothesis is that there is no cost for the three species to live either in a river or a swamp and, thus, they could well adapt to the man-made lentic environment such as reservoir.

MATERIALS AND METHODS

Study Sites

The two sampling habitats (Fig. 1) for this study are the Nam Ngiep River in Bolikhanxay Province, Lao PDR, as representative of a lotic ecosystem, and Bueng Khong Long Swamp, Buengkan Province, Thailand, as representative of a lentic ecosystem. These two habitats are in the same geographical area but on the opposite banks of the Mekong mainstream.

The Nam Ngiep (NN) is a tributary of the Mekong of Lao PDR, originates from the Xiengkhuang plateau with an altitude of 1,050 m above mean sea level (N18.407705 and E103.605242 to N19.120453 and E103.321101). The river length is around 156 km with catchment area of 4,270 km². The main tributaries are Nam Siam (120 km²) and Nam Chian (124 km²).

BKL Swamp (BKL; N18.044894 and E103.986012 to N17.959863 and E104.035206) covers the surface and catchment areas of 22.14 km² and 59.8 km², respectively. This swamp is the second largest Ramsar site of Thailand with an average water depth of 0.8 m. Inflow to the swamp *per se* is from many streams and channels, and excess water discharges into the Songkhram River and subsequently the Mekong River.

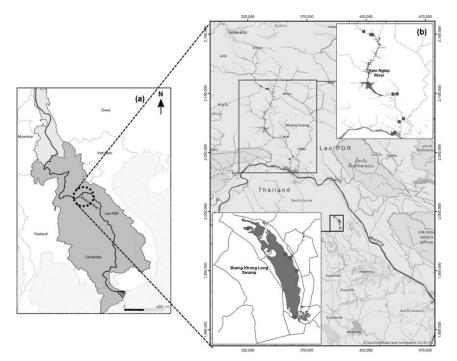


Figure 1: Location (a) and maps (b) of Bueng Khong Long (BKL) Swamp and Nam Ngiep (NN) River with the sampling stations.

Sampling and data collection

The samples were collected monthly during May 2017 to April 2018, i.e. covered an annual hydrological cycle. Samples of each selected three species, i.e. *H. macrolepiota, H. dispar* and *O. vittatus*, were collected fortnightly from contracted fishermen (five) in each habitat Each fisherman used different mesh size of monofilament gillnets *viz.*, 15 mm, 20 mm, 40 mm, 60 mm, 80 mm, 100 mm stretched mesh, for the sampling. The sizes of 6 different mesh widths were 25 m length with different height of 0.75 m, 0.6 m, 1.0 m, 1.5 m, 2.0 m and 2.5 m. respectively. Gillnets were set before sunset and retrieved in the next morning at each station. Each sample was measured in standard length (down to 0.1 cm) and weighed (down to 0.1 g). Subsequently fish samples were dissected in order to identify gender and to remove the gonads. Both ovaries and testes were then weighed (down to 0.1 g) and divided into five maturity stages (Nunez 2012), in which stage II and above were considered as matured. Only the ovaries were used in gonadosomatic index analyses.

Samples, with half-full to full stomachs, were dissected to study gut contents. Individual guts were preserved with 75% alcohol. Food items from each individual sample were identified under light stereomicroscope and divided into nine categories. Each food item category was then counted and weighed to the closest 1 mg.

Data Analyses

The length-weight relationship of each species in each habitat was calculated by the length-weight regression (*LWR*) and the condition index (*CI*) was estimated by using the coefficients from *LWR* as in Equations 1 and 2, respectively (Froese 2006).

$$W = aL^b \tag{1}$$

$$CI = 100 \times (\frac{W}{aL^b}) \tag{2}$$

where, W is the body weight of individual fish, L is standard length, a and b are coefficients. Difference in average CI between species was compared by habitat by mean of *t*-test.

The gonadosomatic index, *GSI* (Equation 3), was also calculated to track the changes in fish maturation by using the changes in weight of gonad, which only ovary was used in this study.

$$GSI = \left(\frac{Gonad_weight}{Whole_body_weight}\right) \times 100$$
(3)

The proportion of mature- to immature-fish (P_i) at each length class (1 cm SL interval) of individual species was determined by the size at 50% maturity (L_{50} : Equation 4)

$$P_i = \frac{1}{1 + e^{(S_1 - S_2 L_i)}} \tag{4}$$

where, S_1 and S_2 are the equation coefficients and L_{50} was estimated as S_1/S_2 . Meanwhile L_{25} and L_{75^1} i.e. sizes at 25% and 75% maturity, were estimated as $\frac{(S_1 - ln 3)}{-S_2}$ and $\frac{(S_1 + ln 3)}{-S_2}$ respectively.

For each species in each habitat, importance of food item was evaluated by means of the index of relative importance (%*IRI*), using frequency of occurrence (%*O*), number (%*N*) and volume (%*V*) as in

$$\% IRI_i = \frac{(\% N_i + \% V_i) \times F_i}{\sum ((\% N_i + \% V_i) \times F_i)}$$
(5)

RESULTS

Length-weight Relationship and Condition Index

This study examined 922 individuals of three Cyprinids, i.e. $365 \ H. \ dispar$, 259 $H. \ macrolepidota \ and 298 \ O. \ vittatus$ both in BKL and NN (Table 1). The samples were available all year round in BKL. Standard length and weight of three species from two different habitats used for this study ranged between 7.5 cm-22.2 cm SL and 10.2 g-257.3 g respectively for BKL, and 7.3 cm-30.4 cm SL and 10.2 g-749.8 g respectively for NN. There is no statistical difference in average length and weight of the samples in each species between the two habitats (Table 1).

Values of exponent *b*, i.e. the coefficient *b* in Equation 1, of *O. vittatus* indicated a positive allometric growth, while *H. macrolepidota* showed a negative allometric growth, i.e. *b* < 3.0, for both habitats. A contrasting result of the allometry was found in *H. dispar*, which was positive in NN and *vice versa* in BKL. The average condition factor of fishes in BKL ranged 97%–101%, meanwhile it ranged 93%–100% in NN (Table 1). The *CI* of *H. dispar* and *O. vittatus* in BKL was significantly higher than NN (P < 0.001), meanwhile non-significant difference (P = 0.151) was found in *H. macrolepidota*.

Habitat	Species	Samples	Mean length (cm) ± SD (range)	Mean weight (g) ± SD (range)	LWR	r2	Mean C.I. ± SD (range)	Growth type
BKL	H. dispar	315	14.5 ± 2.1 (7.5–22.2)	79.6 ± 36.3 (10.2–257.3)	W = 0.032L ^{2.894}	0.933	101.0 ± 17.3 (68.6-363.7)	-A
	H. macrolepidota	132	14.2 ± 2.6 (9.8–21.0)	76.4 ± 45.7 (22.6–242.5)	W = 0.028L ^{2.948}	0.969	99.0 ± 9.1 (75.6-119.8)	Α-
	O. vittatus	174	13.7 ± 2.1 (9.5–18.3)	89.2 ± 49.3 (29.4–234.3)	W = 0.010L ^{3.445}	0.957	97.4 ± 11.1 (58.9-150.8)	+A
ZZ	H. dispar	50	15.7 ± 2.7 (12.0−21.7)	95.7 ± 55.8 (36.5 -276.4)	W = 0.019L ^{3.073}	0.978	93.3 ± 7.4 (82.2-118.2)	+A
	H. macrolepidota	127	14.7 ± 3.0 (9.4–30.4)	87.5±77.2 (14.1–749.8)	W = 0.037L ^{2.846}	0.903	100.5 ± 13.5 (25.3-141.3)	A-
	O. vittatus	124	12.7 ± 2.0 (7.3−17.9)	65.4 ± 31.3 (10.2–182.0)	W = 0.020L ^{3.155}	0.969	93.1 ± 9.3 (69.8-119.2)	+A

Reproductive Aspects

A total of 157 samples was used for examining the GSI and 416 samples for examining the L_{50} . The average GSI of *H. dispar* in BKL was markedly higher than NN (Fig. 2a). However, there were no samples of *H. dispar* in May and September in NN. It was obvious that *H. dsipar* in BKL matured almost throughout the year and the peaks GSI were observed in May (7.98 ± 2.35%). For NN, it showed the GSI only in January (1.41%) and April (3.80 ± 1.28%). Fluctuation trends of GSI of *H. macrolepidota* in both habitats seems to be similar but residents in BKL showed earlier maturity, i.e. a month prior to those in NN (Fig. 2b). Peaks in GSI of *H. macrolepidota* were observed for January (8.06%) and May (9.32%) in BKL and in July (2.41%) and March (3.26%) for NN. Maturity of *O. vittatus* in BKL occurred almost year-round and was clearly higher than in NN. The GSI of *O. vittatus* in BKL started increasing in January (1.39 ± 0.41%) and peaked in June (22.49 ± 4.71%). Two spawning periods were observed for *O. vittatus* in NN, according to the peaks of GSI (Fig. 2c), with the first around July (3.67 ± 2.36%), and the latter around December (2.58 ± 0.59%) to January (1.71 ± 1.09%).

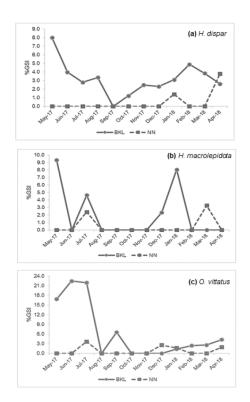


Figure 2: Changes in GSI of the three selected species during the studied period in both habitats.

Sizes of L_{50} of the three species living in the lentic environment, i.e. BKL, were clearly smaller than those in the lotic environment, i.e. NN (Fig. 3; Table 2). The respective L₅₀ of *H. dispar*, *H. macrolepidota* and *O. vittatus* (cm SL) in BKL (12.66, 16.29 and 12.74 SL, meanwhile there were 19.33, 18.92 and 15.87 cm SL respectively for NN residents.

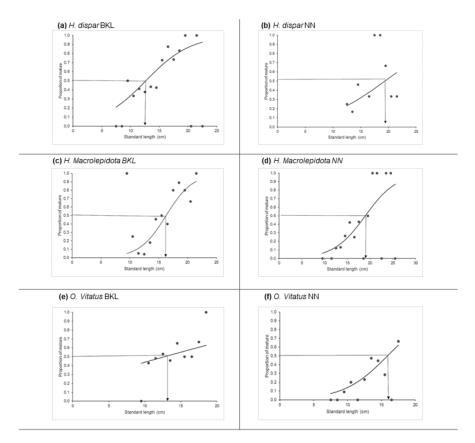


Figure 3: Scattered plots and fitted curves to the proportion of maturity of the three selected species during the studied period in both habitats.

Species –	Bueng Khong Long Swamp			Nam Ngiep River		
	L ₂₅	L ₅₀	L ₇₅	L ₂₅	L ₅₀	L ₇₅
H. dispar	8.38	12.66	16.95	13.05	19.33	25.60
H. macrolepidota	13.75	16.29	18.83	15.12	18.92	22.72
O. vittatus	NA	12.74	24.79	12.32	15.87	19.42

Table 2: Size at 25% (L_{25}), 50% (L_{50}) and 75% (L_{75}) of the three selected species in BKL Swamp and NN River.

Note: The estimated L₂₅ of O. vittatus in BKL Swamp was too low (0.69), therefore it is marked NA-not applicable.

Diets

A total of 379 samples out of 473 with half to full stomach was used in the gut analyses (Fig. 4), i.e. 105 H. dispar, 130 H. macrolepidota and 144 O. vittatus. Decapods contributed the most in %IRI for H. dispar in BKL (33%), while it was fish (43% IRI) for those in NN. Interestingly the %IRI of decapods for H. dispar in NN was less than 5%. Contributions of aquatic invertebrates and plant materials in %IRI were quite similar for H. dispar in both habitats. Almost 10% IRI of H. dispar in NN was terrestrial invertebrates, but this was very low of H. dispar in BKL (Fig. 4a). For *H. macrolepidota* in BKL, fish, decapods (mainly shrimp) and detritus were almost equally important as the main dietary components, i.e. each contributed more than 20% IRI. A large variety of food items, viz. terrestrialand aquatic invertebrates, fish, decapods, plant materials and detritus, were all shown as important components of the diet for H. macrolepidota in NN, with more than 10% IRI each (Fig. 4b). Detritus and plant materials, e.g. grass, leaves and filament algae, made up the bulk of %IRI for O. vittatus. Both food items together represented more than 90% IRI for O. vittatus, with the diet in BKL dominated by plant materials and those in NN by detritus. Besides the two major food items, terrestrial insects were also found in NN samples, while there was also a small proportion of unidentifiable digested contents in BKL samples (Fig. 4c).




Figure 4: Index of relative importance (%IRI) of dietary items in the guts of the three selected species during the studied period in both habitats.

DISCUSSION

The main purpose of this study is to provide evidence on types of adaptations of the three riverine species to either lotic or lentic environments, which are relevant to adaptations to man-made lentic habitats such as reservoirs.

The *b* values of length-weight relationship of all studied fishes were between 2.5 and 3.5 as expected in teleost fishes (Froese 2006). Froese (2006) also suggested that discussions on *b* values, between study areas, should refer to differences in condition between small and large individuals. The *b* values of *O. vittatus* in both habitats are positive, indicating that this fish becomes relatively deeper-bodied as it increases in length (Riedel *et al.* 2007). The negative allometric growth for *Hampala* spp. indicates it favours increase in length rather than in mass since their body shapes are more fusiform when they get larger (Makmur *et al.*

2014). Positive allometry found in *H. dispar* in NN showed the trend to isometric growth, i.e. b = 3, implying that, in this environment, this fish showed similar body form between the small- and large-individuals (Froese 2006). The condition index, i.e. the well-being, of fish varies between seasons, localities and years according to temperature, food availability, physico-chemical parameters and characteristic of habitats and genetic property as well as the condition of fish *per se* e.g. higher body weight of adult females during spawning season (Magnussen 2007; Zakeyuddin *et al.* 2012). Although a value of 100% or above in the condition index is optimal, indicating good health of individual fish in any particular habitat and situation. The overall average value found in this study of over 90%, for all studied species in both environments, also reflects favourable condition to live (Lloret *et al.* 2014)

The GSI can be used to determine the timing of the fish spawning season by evaluating gonad development (Manorama & Ramanujam 2017). It is recognised that most of tropical cyprinids are multiple spawners with prolonged spawning seasons, which are synchronised with changes in flow and seasonal rainfall patterns (Winfield & Nelson 1991). Meanwhile, the fluctuation in water level, resulting from meteorological and hydrological processes, is also the main trigger for spawning of fishes in the lentic environment (Hofmann et al. 2008). This can be clearly seen from the results with multiple peaks of GSI in all 3 studied cyprinids. Absence of H. dispar in NN samples during the May and September obfuscate any clear trend in GSI, though these two months, in particular May, are regarded as peaks in gonad development and main spawning periods for this fish in the rivers in Thailand and Cambodia as well as in the Mekong mainstream (Rainboth 1996; Termvidchakorn & Hortle 2013). It is then assumed that their absence from the catches is caused by moving to spawning habitats, i.e. dense vegetation floodplain, outside the fishing grounds, i.e. river channel, where the samples were collected. For H. macrolepidota, breeding can take place throughout the rainy season (Rainboth 1996). Although no clear continuous high GSI level was found in this study, the obvious peaks at the onset and end of rainy season were shown, though, not completely overlapping between the two habitats. For most cyprinids, the GSI starts to develop early in the year peaking during the rainy season, i.e. May to July (Rainboth 1996). This trend was clearly confirmed for O. vittatus in BKL as well as for NN, though it is difficult to infer due to the small peak during the rainy season. The two GSI peaks of O. vittatus in NN is similar to the O. vittatus stock in Phetburi River of Thailand, where the two peaks were in May to June and November to December, respectively (Setyaningrum et al. 2017).

Size at 50% maturity of three studied cyprinids from BKL is less than NN. Maturation schedules in fish are flexible and early maturity could be due to several reasons, including either the positive effects e.g. availability of feed and favourable feeding conditions (Yoneda & Wright 2005) or the negative effects, e.g. extreme environmental conditions (Blažek *et al.* 2013) and high fishing pressure (Hunter *et al.* 2015). More in-depth studies are needed to understand the main causes that make the studied cyprinids from BKL mature earlier than NN. However, based on the growth parameters obtained from FishBase (Froese & Pauly 2017) and the

obtained size at 50% maturity, it can be said that these three cyprinids in both habitats could reach the maturity within 1+ years.

The gut content analysis is important in order to examine feeding pattern, feeding competition, structure of food web as well as the trophic level (Zacharia 2014). Most of the cyprinids are classified as omnivorous, feeding on invertebrates, detritus and vegetation (Wootton et al. 2000). Although most cyprinids are considered non-selective feeders, Hampala spp. are considered as diurnal predatory fishes in the ecosystem (Amarasinghe et al. 2008). In this study, major food items for both Hampala species also tended to be carnivorous fishes. Differences in dominant %IRI food items could be due to their availabilities. Interestingly, terrestrial insects dominated in stomach contents of Hampala spp. more in NN than BKL. Many studies in diet of stream fishes showed that numerous insects fell into the water and become prey for many riverine fishes and tend to become more dominant in particular during the flood season (Angermeier & Karr 1983; Baird 2007; Zakeyuddin et al. 2017). In contrast to Hampala spp, O. vittatus' diet was a mix between herbivorous and detritivorous, feeding exclusively on plant materials and decomposing plant and animal parts, similar to other studies on this fish (Yap 1988; Amarasinghe et al. 2008; Hanjavanit & Sangpradub 2012). It is, however, accepted that Osteochilus spp. can readily shift its diet and ingest crustaceans (Kakkaeo et al. 2004; Amarasinghe et al. 2008).

CONCLUSION

Results of the study clearly show that all the three selected non-obligatory riverine fish species can live very well in either lotic or lentic environments, according to the wellbeing index. However, from a reproduction point of view, the GSI of the all three species in BKL were higher than NN indicating gonad development of fish is better in lentic conditions found in BKL with higher values in dry season. However, further studies are necessary to better understand the controlling factors. Meanwhile, dietary flexibility was clearly seen for *Hampala* spp., while *O. vittatus* can utilise any available detritus in the environment. Results also imply that these three species can adjust themselves to man-made lentic environments, i.e. reservoirs. Further studies are required into how well they can develop populations to support the fisheries in impoundments.

ACKNOWLEDGEMENTS

This research is financially supported by Faculty of Agriculture, Ubon Ratchathani University, Thailand. The authors would like to thank Theo Adriaus Maria Visser, Fisheries Monitoring and Information Management Specialist and Technical Adviser on Inland Fisheries at FAO for his comments on the manuscript and English editing.

REFERENCES

- Amarasinghe U S, Weliange W S, Kakkaeo M, Villanueva M C and Moreau J. (2008). Diel feeding pattern and food consumption of selected fish populations in Asian reservoirs. In: F Schiemer, D Simon, U S Amarasinghe and J Moreau (Eds.). Aquatic ecosystem and development: Comparative Asian perspectives. Leiden, the Netherlands: Biology of Inland Waters, Backhuys Publishers, 249–263.
- Angermeier P L and Karr J R. (1983). Fish communities along environmental gradients in a system of tropical streams. *Environmental Biology of Fishes* 9(2): 117–135. https://doi.org/10.1007/BF00690857
- Baird I G. (2007). Fishes and forests: The importance of seasonality flooded riverine habitat for Mekong River fish feeding. *Natural History Bulletin - Siam Society* 55(1): 121– 148.
- Baran E. (2006). Fish migration triggers in the Lower Mekong Basin and other tropical freshwater systems. MRC Tech. Pap. No. 14, Mekong River Commission, Vientiane Laos.
- Blažek R, Polačik M and Reichard M. (2013). Rapid growth, early maturation and short generation time in African annual fishes. *EvoDevo* 4: 24. https://doi. org/10.1186/2041-9139-4-24.
- Costa-Pierce B A and Soemarwoto O. (eds). (1990). Reservoir Fisheries and Aquaculture Development for Resettlement in Indonesia. ICLARM contribution; no. 612 The International Center for Living Aquatic Resources Management (ICLARM), Manila.
- Dugan P, Barlow C, Agostinho A, Baran E, Cada G, Chen D, Cowx I *et al.* (2010). Fish migration, dams, and loss of ecosystem service in the Mekong Basin. *Ambio* 39: 344–348. https://doi.org/10.1007/s13280-010-0036-1
- Ferguson J W, Healey M, Dugan P and Barlow C. (2011). Potential effects of dams on migratory fish in the Mekong River: lessons from salmon in the Fraser and Columbia rivers. *Environmental Management* 47:141–159. https://doi.org/10.1007/s00267-010-9563-6
- Froese R and Pauly D (Eds.). (2017). *FishBase*. World Wide Web electronic publication. http://www.fishbase.org (Accessed on 15 March 2019).
- Froese R. (2006). Cube law, condition factor and weight-length relationships: history, metaanalysis and recommendations. *Journal of Applied Ichthyology* 22: 241–253. https://doi.org/10.1111/j.1439-0426.2006.00805.x
- Gray S C, De Silva S S, Ingram B A and Gooley G J. (2000). Effects of river impoundment on body condition and reproductive performance of the Australian native fish, Macquarie perch (*Macquaria australasica*). *Lake and Reservoir Management* 5: 281–291. https://doi.org/10.1046/j.1440-1770.2000.00122.x
- Halls A S and Kshatriya M. (2009). Modelling the cumulative barrier and passage effects of mainstream hydropower dams on migratory fish populations in the Lower Mekong Basin. MRC Tech. Pap. No. 25. Mekong River Commission, Vientiane Laos.
- Han M, Fukushima M, Kameyama S, Fukushima T and Matsushita B. (2008). How do dams affect freshwater fish distributions in Japan? Statistical analysis of native and nonnative species with various life histories. *Ecological Research* 23: 735–743. https://doi.org/10.1007/s11284-007-0432-6
- Hanjavanit C and Sangpradub N. (2012). Gut contents of Osteochilus hasselti (Valenciennes, 1842) and Thynnichthys thynnoides (Bleeker, 1852) from Kaeng Lawa, Khon Kaen Province, Northeastern Thailand. African Journal of Agricultural Research 7(10): 1556–1561. https://doi.org/10.5897/AJAR11.1483

- Hofmann H, Lorke A and Peeters F. (2008). Temporal scales of water-level fluctuations in lakes and their ecological implications. *Hydrobiologi*a 613: 85–96. https://doi. org/10.1007/s10750-008-9474-1
- Hunter A, Speirs D C and Heath M R. (2015). Fishery-induced changes to age and length dependent maturation schedules of three demersal fish species in the Firth of Clyde. *Fisheries Research* 170: 14–23. https://doi.org/10.1016/j.fishres.2015.05.004
- International Centre for Environmental Management (ICEM). (2010). *MRC Strategic Environmental Assessment (SEA) of hydropower on the Mekong mainstream: summary of the final report.* Hanoi, Viet Nam.
- Jutagate T, Thappanand T and Tabthipwan P. (2007). Is the sluice gates' management beneficial for spawning migration? The case of shark catfish (*Helicophagus waandersii*) in the Mun below Pak Mun Dam, Thailand. *River Research and Applications* 23: 87–97. https://doi.org/10.1002/rra.945
- Kakkaeo M, Chittapalapong T and Villanueva M C. (2004). Food habits, daily ration and relative food consumption in some fish populations in Ubolratana Reservoir, Thailand. *Asian Fisheries Science* 17: 249–259.
- Kruk A. (2006). Self-organizing maps in revealing variation in non-obligatory riverine fish in long-term data. *Hydrobiologia* 553: 43–57. https://doi.org/10.1007/s10750-005-5173-3
- Kruk A. and Penczak T. (2003). Impoundment impact on populations of facultative riverine fish. International Journal of Limnology 39(3): 197–210. https://doi.org/10.1051/ limn/2003016
- Lim P, Lek S, Touch S T and Mao S O. (1999). Diversity and spatial distribution of freshwater fish in Great Lake and Tonle Sap river (Cambodia, Southeast Asia). *Aquatic Living resources* 12(6): 379–386. https://doi.org/10.1016/S0990-7440(99)00107-2
- Lloret J, Shulman G and Love R M. (2014). Condition and health indicators of exploited marine fishes. Oxford: Wiley-Blackwell. https://doi.org/10.1002/9781118752777
- Magnussen E. (2007). Interpopulation comparison of growth patterns of 14 fish species on Faroe Bank: are all fishes on the bank fast-growing? *Journal of Fish Biology* 71: 453–475. https://doi.org/10.1111/j.1095-8649.2007.01502.x
- Makmur S, Arfiati D, Bintoro G and Ekawati A W. (2014). Food habit of hampala (*Hampala macrolepidota* Kuhl & Van Hasselt 1823) and its position in food web, food pyramid and population equilibrium of ranau lake, Indonesia. *Journal of Biodiversity and Environmental Sciences (JBES)* 4(6): 167–177.
- Malisa Ilyana Mohd Alias, Kamarul Hambali, Aainaa Amir, Norashikin Fauzi, Hizami Hassin and Sow Ai Yin. (2019). Checklist of fishes at Pergau Lake, Jeli, Kelantan, Malaysia. *Tropical Life Sciences Research* 30(1): 161–167. https://doi.org/10.21315/ tlsr2019.30.1.10
- Manorama M and Ramanujam S N. (2017). Reproductive cycle of the endemic and threatened fish *Puntius shalynius* (Cypriniformes: Cyprinidae) in Meghalaya, India. *Revista de Biología Tropical* 65(1): 255–265. https://doi.org/10.15517/rbt. v65i1.23406
- Marmulla G. (Ed). (2001). *Dams, fish and fisheries: Opportunities, challenges and conflict resolution.* FAO Fisheries Technical Paper No. 419. FAO, Rome, Italy.
- Mekong River Commission (MRC). (2003): *Mekong fish database*. Phnom Penh, Cambodia: Mekong River Commission.
- Nunez L A. (2012). Reproductive potential and maturity staging of Greenland Halibut (*Reinhardtius hippoglossoides*, Walbaum). Master diss, University of Tromso.
- Rainboth W J. (1996). *Fishes of the Cambodian Mekong*. Rome: Food and Agriculture Organization of the United Nations.

- Riedel R , Caskey L M and Hurlbert H S. (2007). Length-weight relations and growth rates of dominant fishes of the Salton Sea: implications for predation by fish eating birds. *Lake and Reservoir Management* 23(5): 528–535. https://doi.org/10.1080/07438140709354036
- Setyaningrum N, Sugiharto S and Hidayah H A. (2017). The gonad maturity of female Osteochillus vittatus in the presence of ascorbic acid. Biosaintifika: Journal of Biology & Biology Education 9(2): 257–264. https://doi.org/10.15294/biosaintifika. v9i2.9848
- Suvarnaraksha A, Lek S, Lek-Ang S and Jutagate T. (2011). Life history of the riverine cyprinid *Henicorhynchus siamensis* (Sauvage, 1881) in a small reservoir. *Journal of Applied Ichthyology* 27: 995–1000. https://doi.org/10.1111/j.1439-0426.2010.01619.x
- Termvidchakorn A and Hortle K G. (2013). *A guide to larvae and juveniles of some common fish species from the Mekong River Basin*. MRC Technical Paper No. 38, Mekong River Commission, Phnom Penh Cambodia.
- Valbo-Jørgensen J, Coates D and Hortle K. (2010). Fish diversity in the Mekong River Basin. In: Campbell I C. (Ed.), The Mekong: biophysical environment of an international river basin. Amsterdam: Elsevier, 161–196. https://doi.org/10.1016/ B978-0-12-374026-7.00008-5
- Winfield I J and Nelson J S. (1991). *Cyprinid fishes: Systematics, biology and exploitation.* London; New York: Chapman and Hall. https://doi.org/10.1007/978-94-011-3092-9
- Wootton R J, Elvira B and Baker J A. (2000). Life-history evolution, biology and conservation of stream fish: introductory note. *Ecology of Freshwater Fish* 9: 90–91. https://doi.org/10.1034/j.1600-0633.2000.90110.x
- Yap S Y. (1988). Food resource utilization partitioning of fifteen fish species at Bukit Merah Reservoir, Malaysia. *Hydrobiologia* 157: 143–160. https://doi.org/10.1007/ BF00006967
- Yoneda M and Wright P J. (2005). Effect of temperature and food available on reproductive investment of first-time spawning male Atlantic cod, *Gadus morhua*. *ICES Journal* of Marine Science 62: 1387–1393. https://doi.org/10.1016/j.icesjms.2005.04.018.
- Zacharia P U. (2014). Trophic levels and methods for stomach content analysis of fishes. *Summer School on Advanced Methods for Fish Stock Assessment and Fisheries Management*. Central Marine Fisheries Research Institute, Kochi, India, 12 July– 1 August 2017.
- Zakeyuddin M S, Isa M M, Md Rawi C S, Md Sah A S R and Ahmad A H. (2017). Terrestrial insects as the main food for freshwater fish in Sungai Kerian tributaries: an implication on habitat conservation. *Sains Malaysiana* 46(6): 833–843. https://doi. org/10.17576/jsm-2017-4606-01
- Ziv G, Baran E, Nam S, Rodríguez-Iturbe I and Levin S A. (2012). Trading-off fish biodiversity, food security, and hydropower in the Mekong River Basin. *Proceedings of the National Academy of Sciences* 109(15): 5609–5614. https://doi.org/10.1073/ pnas.1201423109